PROCESS FLOW FOR NO DUES

SBI A/C HOLDER	
Who has availed	Who don't have
Education loan	Education loan
1. Fill KYC Form **	1. Fill KYC Form **
2. Updation of	2. Updation of
permanent address	permanent address from
from hostel address	hostel address in Address
in Address column	column
3. Updation of Mobile	3. Updation of Mobile no
no and email id(and email id (
mandatory)	mandatory)
4. Give auto debit form	
for paying EMI along	
with	

**1 Photo, Copy of PAN & ADHAR

NON SBI A/C holder can simply give an application for no dues with name and Roll no at Branch.

AUTO DEBIT APPLICATION

The Branch Manager,

State Bank of India,

IIT Kanpur Branch,

IIT Kanpur.

Dear Sir,

Education loan A/c no.....Name.....Name....

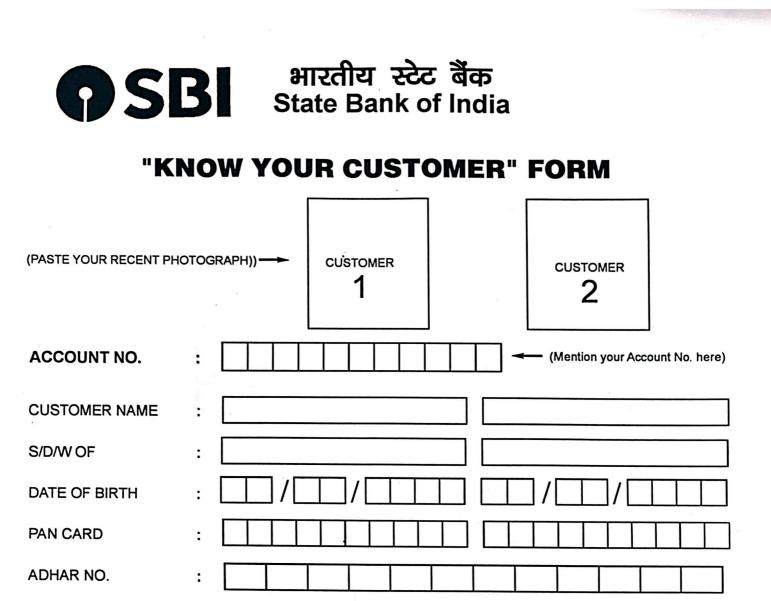
With reference to the above, kindly arrange for auto debit of Rs from my Saving bank A/C no to Edu loan a/c no......till its maturity. Regards,

(signature)

Name:

Mob no:

Date:



PRESENT ADDRESS

:

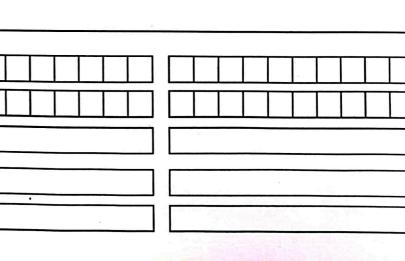
:


:

:

:

- MOBILE NO.
- E-MAIL ID (if any)
- IDENTITY PROOF
- ADDRESS PROOF





KYC Verified (Branch / Service Manager) MK 8/2021

(SIGNATURE)

(RE)